


HONDA CB600F HORNET DOWNPIPES



Packing list:

- 1 SET OF DOWNPIPES AND COLLECTOR
- 4 CYLINDER PORT GASKETS
- 1 CARBON GASKET
- 1 TUBE OF SILICON
- 4 COLLECTOR SPRINGS


- Fitting instructions:
- Please check packing list before you start.
- We strongly advise that this product is fitted by an experienced motorcycle mechanic.
- Always fit new gaskets & apply high temperature silicon sealant to all slip fit joints.
- Remove the old exhaust.
- Clean exhaust ports of old gaskets, dirt and carbon deposits.




• Insert new cylinder port gaskets.



• Insert one pair of down pipes into the collector and the cylinder head.





• Repeat with the other pair of pipes.

- Refit the silencer.
- Starting from the front working rearwards, tighten all fasteners fully.
- Fit the collector springs.
- Start the engine and check for leaks.
- After your first ride out, check all fasteners for tightness.